

## ZORRO SEAL & SHIELD

A SUPERIOR POLYMER COATING FOR BUILDING RESTORATION AND CLEAN UP









#### Easy Application - Goes on White and Dries to a Clear Invisible Film

**ZORRO Seal & Shield** Contains an EPA Registered Microbiocide for the Purpose of Resisting the Growth of Mold, Algae and Fungi on the Film Only

#### **Ideal for:**

**Disaster Rehabilitation • New Construction • Renovation Projects** 

## Works on most hard surfaces

Test trials have been conducted throughout the US under the most harsh conditions

#### Ideal for: Disaster Rehabilitation • New Construction • Renovation Projects







### **ZORRO SEAL & SHIELD**



#### TEST TRIAL

Concrete flooring under greenhouse table cleaned and left untreated for 9 months.

#### TEST TRIAL

Greenhouse concrete pathway cleaned and not treated. Significant regrowth occurring.

#### TEST TRIAL

Concrete flooring under greenhouse table cleaned and treated with Zorro Seal & Shield, No.

#### TEST TRIAL

Greenhouse concrete pathway cleaned and treated with Zorro Seal & Shield.

Nine months after application

(courtesy of Iwasaki Bros Nursery and Gardening)

Propagation greenhouses are a challenge to keep clean and clear of organic debris. ZORRO speaks for itself in these photos.





#### ZORRO WORKS ON POLYCARBONATE SIDING AND METAL FRAMES

TEST TRIAL COURTESY OF SURFACE NURSERY, GRESHAM, OR



## ZORRO SEAL & SHIELD



THE EFFECTS OF A ZORRO APPLICATION AFTER THREE YEARS

TEST TRIAL COURTESY OF ROCKET FARMS NURSERY, SALINAS CA



# DRIVEWAY IN THAILAND THREE YEARS AFTER APPLICATION

M MARKS THE SPOT!



# TEST TRIAL ONE YEAR AFTER ZORRO APPLICATION

COURTESY OF DUARTE NURSERY, HUGHSON, CA

## **CLOSE UP**

Sealed with Zorro





## CLOSE UP

Not sealed



# UNTREATED GRENHOUSE EVAPORATIVE COOLING PAD

This is not what you'd like to see!



## COOLING PAD TREATED WITH ZORRO

THIS IS MORE LIKE IT!

### LONGEST LIVING TEST RESULT

This picture was taken February, 2018 – more than 4 years after Zorro was applied. X marks the spot!

X







This Photo by Unknown Author is licensed under CC BY

## EASY APPLICATION


The do's and don'ts of applying ZORRO

## DON'T APPLY PRODUCT WITHOUT SAFETY GEAR!

This woman is not too bright and I believe she was showing off!

SAFETY GOGGLES
RESPIRATOR
PROTECTIVE CLOTHI

SAFETY FIRST...VANITY NEVER!





Don't work around mold and algae with an acute respiratory infection. Keep your germs at home and protect your health!



### MAKE SURE YOUR SURFACE IS CLEAN AND CLEAR OF ALL DEBRIS!

A dry surface is preferred; however, **ZORRO** can be applied to a damp surface if need be.

Allow product to fully dry/cure (harden off) before the reintroduction of water/moisture.





## ZORRO WORKS ON SURFACES YOU'D NEVER EXPECT!

PLASTIC COVERED FACILITY WITH FABRIC FLOORING. THIS ENTIRE GREENHOUSE WAS SPRAYED WITH ZORRO






## **BLACK MOLD**

SURFACES SHOULD BE CLEANED AND SANITIZED PRIOR TO SEALING THE SUBSTRATE WITH ZORRO





Zorro was applied to the lower half of this vertical surface with a sponge mop. Larger facilities most always apply the product with a sprayer.


All types of application equipment can be utilized depending on the area you're going to seal.

Triple rinse equipment with water after use and don't leave ZORRO in your sprayers for extended periods of time. The polymers will dry and negatively effect your application apparatus.



## Same stairs after ZORRO dries

Application was done with a garden sprayer on stairs that are constantly exposed to the elements.





### **COVERAGE**

THIS DEPENDS ON THE SURFACE TO WHICH ZORRO IS APPLIED.

MORE POURUS – MORE PRODUCT
LESS POURUS – LESS PRODUCT
1800 sq ft to 2400 sq ft Ready to Use



#### ZORRO

## SEAL & SHIELD IS PACKAGED IN VARIOUS SIZES

- ONE QUART (READY TO USE)
- ONE GALLON CONCENTRATE
- FIVE GALLON JIB (JUG IN A BOX) CONCENTRATE
- 55 GALLON DRUM CONCENTRATE
- 275 GALLON TOTE CONCENTRATE

